
# Changing Your Beliefs and Your Classroom with UDL

In today's diverse and rapidly changing educational landscape, it is essential to re-examine our beliefs and practices to ensure that all students have the opportunity to learn and succeed. Universal Design for Learning (UDL) offers a powerful framework for transforming teaching and learning, creating inclusive and equitable learning environments where all students can thrive.

### What is Universal Design for Learning?

Universal Design for Learning (UDL) is a set of principles and guidelines that aim to create learning environments that are accessible and effective for all learners, regardless of their abilities, disabilities, or learning styles. UDL is based on the recognition that every learner is unique and has different ways of learning best.



#### **Unlearning: Changing Your Beliefs and Your Classroom**

with UDL by Allison Posey		
★ ★ ★ ★ ★ 4.6 c	λ	ut of 5
Language	;	English
File size	:	23418 KB
Text-to-Speech	;	Enabled
Screen Reader	:	Supported
Enhanced typesetting	:	Enabled
Word Wise	:	Enabled
Print length	:	120 pages

DOWNLOAD E-BOOK

The three main principles of UDL are:

- Representation: Providing multiple ways for students to access and interact with learning materials.
- Engagement: Providing multiple ways for students to engage with the learning process and demonstrate their understanding.
- Assessment: Providing multiple ways for students to demonstrate their learning and receive feedback.

#### **Changing Your Beliefs About Learning**

UDL challenges traditional beliefs about learning and the role of the teacher. It shifts the focus from teaching to learning, and from accommodation to inclusion. UDL assumes that all students are capable of learning, and that it is the responsibility of educators to create learning environments that support all learners.

Adopting a UDL mindset means:

- Believing that all students can learn.
- Recognizing that every learner is unique.
- Valuing diversity and embracing learner variability.
- Focusing on creating inclusive learning environments.
- Being flexible and responsive to the needs of all learners.

### **Transforming Your Classroom with UDL**

UDL is not a one-size-fits-all solution. It is a flexible framework that can be adapted to meet the needs of any classroom. There are many ways to implement UDL in your classroom, including:

- Providing multiple representations of learning materials, such as text, audio, video, and hands-on activities.
- Offering a variety of ways for students to interact with the learning content, such as group work, projects, and simulations.
- Using different assessment methods to accommodate diverse learning styles and abilities.
- Creating a positive and supportive learning environment that respects and values all learners.
- Collaborating with parents, specialists, and other stakeholders to ensure that all students are supported.

## The Benefits of UDL


Research has shown that UDL can significantly benefit all learners, including students with disabilities, English language learners, and students from diverse backgrounds. Benefits of UDL include:

- Increased engagement and motivation.
- Improved learning outcomes.
- Reduced need for special education services.
- Increased equity and access to learning.
- A more positive and supportive learning environment.

UDL is not just a set of guidelines or a teaching strategy. It is a philosophy that has the power to transform our beliefs about learning and create inclusive and equitable classrooms where all students can reach their full potential. By embracing UDL, educators can unlock the potential of all learners and create a truly inclusive and empowering learning environment.


Here are some additional tips for implementing UDL in your classroom:

- Start small. Focus on implementing one or two UDL strategies to begin with.
- Get feedback from students. Ask them what they find helpful and what they would like to see more of.
- Collaborate with other teachers. Share ideas and resources, and support each other's UDL implementation.
- Be patient and persistent. UDL takes time and effort to implement effectively.
- Never give up. UDL is a journey, not a destination. Keep learning and experimenting until you find what works best for you and your students.



#### **Unlearning: Changing Your Beliefs and Your Classroom**





# Her Turn On Stage: Stepping Into The Spotlight Of Empowerment, Confidence, and Transformation

In the realm of personal growth and empowerment, there's a transformative moment that ignites a flame within us, a moment when we step out of the shadows and onto the...

#### A Pick 3 Indicator System With A Rule For Play

## Mastering the Pick Indicator System: A Comprehensive Guide with Trading Rules

In the ever-evolving world of trading, traders constantly seek reliable and effective tools to enhance their decision-making and improve their...

