
## **Quickstart Guide to Master Guitar Scales**From Beginner to Expert

Are you ready to unlock the power of guitar scales and elevate your playing skills? This comprehensive guide will take you on a journey from beginner to expert, providing you with everything you need to know about guitar scales. From the fundamentals to advanced techniques, this guide will empower you to master scales and unleash the true potential of your guitar playing.

#### **Understanding Guitar Scales:**

Guitar scales are a series of notes arranged in a specific order. They are the building blocks of music and form the foundation for solos, improvisations, and creating melodies. Scales help define the sound of a song and add depth and richness to your playing.

: 5 x 0.64 x 8 inches



Guitar: QuickStart Guide to Master Guitar Scales - From Beginner to Expert (Guitar, Bass Guitar, Electric Guitar, Acoustic Guitar, Songwriting, Ukulele, Fretboard)

by Eddie Slasher

Dimensions

★ ★ ★ ★ ★ 4.6 out of 5 Language : English File size : 2356 KB Text-to-Speech : Enabled Screen Reader : Supported Enhanced typesetting: Enabled Word Wise : Enabled Print length : 69 pages Lending : Enabled Paperback : 253 pages Item Weight : 9.8 ounces Each scale consists of a "root note" and a sequence of intervals. The root note is the fundamental note that defines the scale, while the intervals determine the specific pattern of notes. Common intervals in scales include whole steps, half steps, and augmented intervals.

#### **Benefits of Mastering Guitar Scales:**

- Enhanced Finger Dexterity: Practicing scales improves your finger coordination and dexterity, making your playing smoother and more precise.
- Broader Musical Vocabulary: Scales provide you with a vast repertoire of notes to choose from, expanding your musical vocabulary and making your solos and improvisations more expressive.
- Improved Ear Training: By listening to and playing scales, your ear will become more attuned to the different intervals and relationships between notes, enhancing your overall musicality.
- Stronger Chord Understanding: Scales form the basis of chords, so understanding scales will help you grasp the structure and relationships within chords, making your chord playing more efficient.
- Elevated Soloing and Improvisation: Scales serve as the backbone for solos and improvisations. Mastering scales will give you the confidence and fluidity to create captivating and emotionally charged solos.

#### **Getting Started:**

- Start with the Major Scale: The major scale is one of the most fundamental scales in music and a great starting point for beginners. It consists of seven notes played in the following order: Root, Whole Step, Whole Step, Half Step, Whole Step, Whole Step, Whole Step.
- 2. **Practice Slowly and Gradually:** Break down the scale into smaller sections and practice slowly. Gradually increase your speed as you become more comfortable with the pattern.
- 3. **Focus on Finger Placement:** Pay attention to where your fingers are placed on the fretboard. Good finger placement will ensure clean and accurate playing.
- 4. **Use a Metronome:** A metronome will help you stay on time and develop a consistent rhythm while practicing scales.
- Incorporate the Scale into Your Playing: Once you have a good grasp of the scale, start incorporating it into your practice songs or riffs.
  This will help you apply the scale in a practical setting.

#### **Advanced Scale Techniques:**


As you progress, you can explore more advanced scale techniques to enhance your playing:

- **Scale Runs:** Scale runs are sequences of scales played at a fast tempo. They help improve finger speed and coordination.
- Arpeggios: Arpeggios are broken-down chords played one note at a time. They add a melodic and harmonic element to your playing.
- **Trills:** Trills are fast alternating repetitions of two adjacent notes. They add a lively and expressive touch to solos.

- Hammer-Ons and Pull-Offs: These techniques involve sounding a note without picking it by either hammering on (pressing down) or pulling off (lifting up) a string.
- Legato: Legato is a smooth, fluid playing technique where notes are connected without stopping the sound. It adds a sophisticated and elegant touch to your playing.

:

Mastering guitar scales is a journey that requires patience, practice, and dedication. By following the principles outlined in this guide, you can progress from a beginner to an expert scale player. Embracing the power of scales will unlock your musical potential and take your guitar playing to new heights. Practice regularly, experiment with different scales, and let the music flow through your fingertips.




Guitar: QuickStart Guide to Master Guitar Scales - From Beginner to Expert (Guitar, Bass Guitar, Electric Guitar, Acoustic Guitar, Songwriting, Ukulele, Fretboard)

by Eddie Slasher


**★** ★ ★ ★ 4.6 out of 5 : English Language File size : 2356 KB Text-to-Speech : Enabled Screen Reader : Supported Enhanced typesetting: Enabled Word Wise : Enabled : 69 pages Print length Lending : Enabled Paperback : 253 pages Item Weight : 9.8 ounces

Dimensions : 5 x 0.64 x 8 inches



# Her Turn On Stage: Stepping Into The Spotlight Of Empowerment, Confidence, and Transformation

In the realm of personal growth and empowerment, there's a transformative moment that ignites a flame within us, a moment when we step out of the shadows and onto the...



### Mastering the Pick Indicator System: A Comprehensive Guide with Trading Rules

In the ever-evolving world of trading, traders constantly seek reliable and effective tools to enhance their decision-making and improve their...