
Ukulele Tips for Beginners: A Comprehensive Guide to Playing, Practice, and Progression

The ukulele, with its charming sound and portable size, has become a beloved instrument for aspiring musicians of all levels. Whether you're a complete novice or have some basic guitar knowledge, embarking on your ukulele journey can be both exciting and rewarding.

This comprehensive guide will provide you with a thorough understanding of everything you need to know as a beginner, from selecting the right ukulele to developing your technique and expanding your repertoire. By following these tips, you'll be well on your way to mastering the ukulele and enjoying the musical adventures it brings.



Ukulele Tips For Beginners: A Practical And Simple
Guide To Learning To Play The Ukulele: A Simple Guide
To Learning To Play The Ukulele by Allen Wolf

★★★★★ 4.2 out of 5
Language : English
File size : 7072 KB
Text-to-Speech : Enabled
Screen Reader : Supported
Enhanced typesetting : Enabled
Print length : 176 pages
Lending : Enabled



Choosing the Right Ukulele

The first step in your ukulele adventure is selecting the perfect instrument for you. Here are some key factors to consider:

Size and Shape

- Soprano: The smallest and most common size, ideal for children or those with smaller hands.
- Concert: Slightly larger than the soprano, providing a bit more volume and a fuller sound.
- **Tenor:** A larger size with a wider neck, offering a more pronounced sound than the soprano and concert.
- Baritone: The largest size, with a thicker neck and a deeper, mellower tone.

Wood Type

The type of wood used in the ukulele's construction significantly influences its sound and durability.

- Mahogany: Produces a warm, rich tone with good projection.
- Spruce: Offers a bright, clear sound with excellent clarity.
- Koa: A high-quality wood with a sweet, balanced tone and exceptional resonance.

Budget

Ukuleles come in a wide range of prices, from beginner-friendly models to high-end professional instruments. Set a budget that aligns with your needs and experience level.

Essential Techniques for Beginners

Once you have your ukulele, it's time to dive into the fundamentals of

playing.

Proper Holding Position

Place the ukulele on your lap or hold it against your chest with the

neck pointing towards your chin.

Keep your fretting hand over the fretboard, with your thumb behind the

neck.

Use your picking hand to strike the strings towards the sound hole.

Basic Chords

Mastering a few basic chords will enable you to play numerous songs. Start

with:

C Major: 032010

G Major: 320003

F Major: 201000

D Major: xx0232

Am Minor: x02210

Strumming Patterns

Strumming adds rhythm and movement to your playing. Try these basic

patterns:

Down-Up: Downward strum followed by an upward strum

- Down-Down-Up-Down: Two downward strums, an upward strum,
 then another downward strum
- Quarter Note: Consistent downward strums at a steady pace

Practice Makes Perfect

Consistent practice is crucial for developing your ukulele skills.

Set Realistic Goals

Set achievable practice goals and gradually increase the duration and intensity as you progress.

Find a Practice Buddy

Practicing with a friend can provide motivation, support, and make learning more enjoyable.

Break Down Practice Sessions

Divide your practice sessions into smaller segments to focus on specific areas, such as strumming, chords, or scales.

Use a Metronome

Using a metronome helps you develop a consistent rhythm and improve your timing.

Record Yourself

Recording your practice sessions allows you to identify areas for improvement and track your progress.

Expanding Your Repertoire

As you become more comfortable with the basics, it's time to expand your ukulele repertoire.

Learn New Songs

Find songs that interest you and challenge your skills. Start with simpler songs and gradually move on to more complex ones.

Explore Different Genres

The ukulele is a versatile instrument that can be used to play a wide range of genres, from folk to rock to classical. Experiment with different styles to find what you enjoy most.

Write Your Own Music

Once you have a solid foundation, try your hand at writing your own ukulele songs. It's a great way to express your creativity and make the instrument truly your own.

Progression and Development

As you continue your ukulele journey, you may consider the following steps for progression and development:

Take Lessons

Taking lessons from an experienced ukulele teacher can provide personalized guidance, accelerate your progress, and help you overcome any technical challenges.

Join a Ukulele Group or Band

Playing with others can enhance your overall performance and provide opportunities for collaboration and learning.

Attend Workshops and Clinics


Workshops and clinics often feature renowned ukulele players who share their knowledge, techniques, and inspirations.

Set Performance Goals

Setting performance goals, such as playing at open mics or joining a ukulele ensemble, can motivate you to practice and reach new heights.

Embarking on your ukulele journey can be an incredibly rewarding experience. By following the tips outlined in this comprehensive guide, you'll gain a solid foundation in ukulele playing and set yourself on a path to endless musical adventures. Remember, the key to success is consistent practice, a willingness to learn and grow, and a genuine passion for the instrument.

So, pick up your ukulele, strum a few chords, and let the sweet melodies guide you towards a world of musical discovery and expression.



Ukulele Tips For Beginners: A Practical And Simple
Guide To Learning To Play The Ukulele: A Simple Guide
To Learning To Play The Ukulele by Allen Wolf

★★★★ 4.2 out of 5

Language : English

File size : 7072 KB


Text-to-Speech : Enabled

Screen Reader : Supported

Enhanced typesetting: Enabled

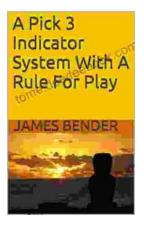
Print length : 176 pages

Lending : Enabled



Her Turn On Stage: Stepping Into The Spotlight Of Empowerment, Confidence, and Transformation

In the realm of personal growth and empowerment, there's a transformative moment that ignites a flame within us, a moment when we step out of the shadows and onto the...



Mastering the Pick Indicator System: A Comprehensive Guide with Trading Rules

In the ever-evolving world of trading, traders constantly seek reliable and effective tools to enhance their decision-making and improve their...